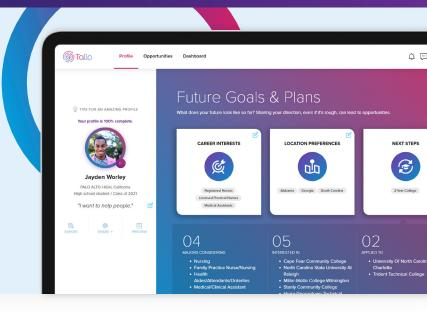


Your students want to be on Tallo.

We're the best tool to help them build their professional online presence. Here's how to make that happen.



Let us do the work for you...

EDUCATORS ARE REALLY BUSY, WE KNOW!

Our **School Implementation team** is made up of former teachers who understand the challenges of getting a large group of students to cooperate. Sometimes, it's easier for us to do the heavy lifting. We have a few tricks up our sleeves and can get a room of students on Tallo in no time.

...or get the stuff to do it yourself!

YOU KNOW YOUR STUDENTS BETTER THAN ANYONE ELSE.

We can send you everything you need to bring your students onto Tallo in whatever way works best for you. Some of the goodies you can look forward to include lesson plans, classroom activities, and bell ringers.

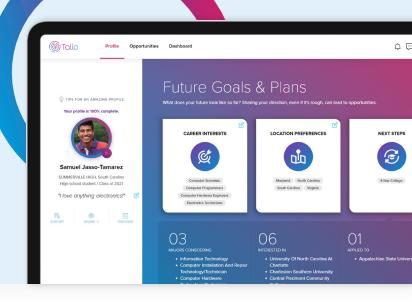
Resources can be found at TALLO.COM/EDUCATORS or by contacting us directly at TEACH@TALLO.COM

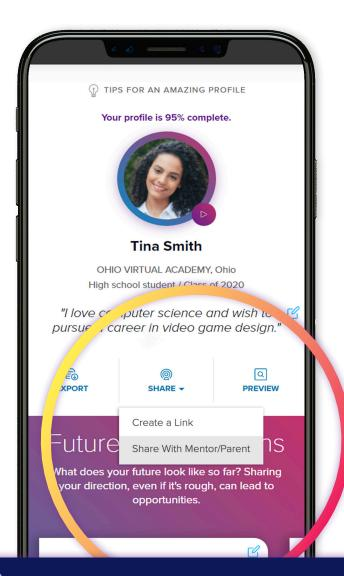




Get by with a little help from our friends.

We all need a little guidance sometimes. Students can share their profile with mentors and receive advice about putting their best foot forward.








SHARE PROFILE

Students: click **Share Profile** and then **Share with Mentor.**

Enter your mentor's email address, then click **Send Invitation.**



YOU'RE INVITED

Mentors: accept the student's invitation sent to your email.

Create an account to view the student's **Profile and Dashboard.**



SPREAD THE KNOWLEDGE

Mentors can accept multiple student invitations but cannot have more than one account. Accept additional invitations in the dropdown menu in the upper righthand corner. Students can choose as many mentors as they want!